



Planet Brass

Pop-Up Brass



With Mr. Rose







Pop-up Brass

Lesson 10

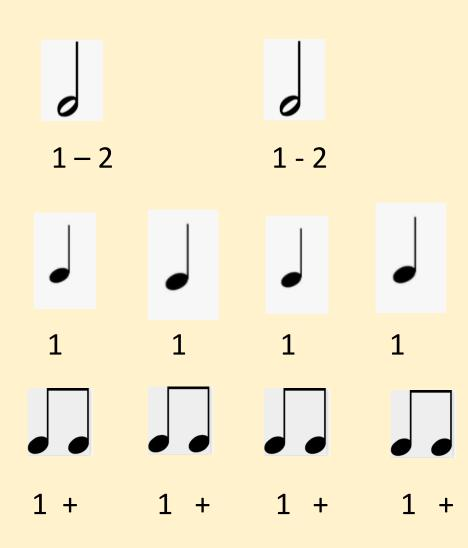
'Rock Music'

Variations on a Theme!



0

1 - 2 - 3 - 4







THE BEAT IS GROUPED INTO 4

- Copy Mr. Rose
- Choose one of the rhythms with which to answer



A rock rhythm grid...

	we will	rock	we will	rock
	wah!		wah!	
	dum		dum-dum	
A Receipted	boom	cha-cha	boom	boom

Time to play....



3. Leave a small gap (aperture)



1. Tiger Teeth



2. Feed the tiger

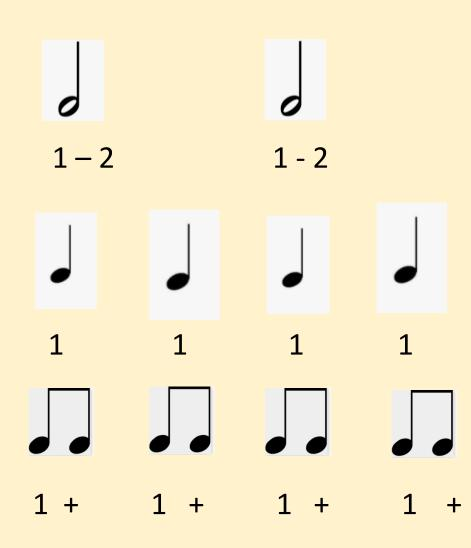


4. Put a mouthpiece to your lips

-0-1

0

1 - 2 - 3 - 4








THE BEAT IS GROUPED INTO 4

- Copy Mr. Rose
- Choose one of the rhythms with which to answer




Can you play these notes?







trombone, 6th position





1 2 3



4th position







G





1st position (*slide all the way in*)

Variations on a theme – HOME NOTE IS E









Variations on 'Twinkle , Twinkle, Little Star' By Wolfgang Amadeus Mozart





Sergei Rachmaninov Variations on a theme by Paganini



 $\left(\right)$








Can you hear any similar rhythms or melodic phrases?



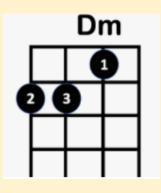


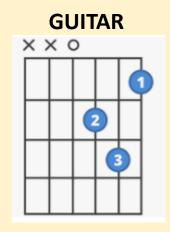
FLUTE, GUITAR

F.. E.. D.. C.. DD

G...F#...E.. D... EE

UKULELE





VIOLIN, KEYBOARD, GUITAR

D.. D.. A.. A.. DD

WHAT HAVE WE LEARNED IN LESSON 10?



About VARIATIONS in rhythm or melody



Performing different rhythms

Playing the notes D, E, F# and G

Playing your part in the class 'rock' band!

That there is a 'HOME' note